Scientific Foundation SPIROSKI, Skopje, Republic of Macedonia Open Access Macedonian Journal of Medical Sciences. 2020 Sep 30; 8(B):643-645. https://doi.org/10.3889/oamjms.2020.5071 elSSN: 1857-9655

Category: B - Clinical Sciences Section: Endocrinology





Growing Prevalence and Incidence of Diabetes in Republic of Macedonia in the Past 5 Years Based on Data from the National **System for Electronic Health Records**

Irfan Ahmeti^{1,2,3}*, Iskra Bitovska^{1,2,3}, Snezhana Markovic^{1,2,3}, Elena Sukarova-Angelovska^{1,2,4}, Sasha Jovanovska-Misevska^{1,3}, Goran Kocinski5

¹University Clinic of Endocrinology, Diabetes and Metabolic Disorders, Skopje, Republic of Macedonia; ²National Committee for Diabetes, Ministry of Health, Skopje, Republic of Macedonia; ³Medical Faculty, Ss Cyril and Methodius University of Skopje, Skopje, Republic of Macedonia; ⁴University Clinic of Pediatric, Skopje, Republic of Macedonia; ⁵e-Health Directorate - Skopje, Ministry of Health, Skopje, Republic of Macedonia

Abstract

Edited by: Ksenija Bogoeva-Kostovska Citation: Abmeti I Bitovska I Markovic S Citation: Ahmeti I, Bitovska I, Markovic S, Sukarova-Angelovska E, Jovanovska-Misevska S, Kocinski G. Growing Prevalence and Incidence of Diabetes in Republic of Macedonia in the Past 5 Years Based on Data from the National System for Electronic Health Records. Open Access Maced J Med Sci. 2020 Sep 30; 8(B):643-645. https://doi.org/10.3889.

Sci. 2020 Sep 30; 8(B):643-643. https://doi.org/10.3889/ oamjms.2020.5071 Keywords: Diabetes; Republic of Macedonia; Prevalence "Correspondence: Irfan Ahmeti, University Clinic of Endocrinology, Diabetes and Metabolic Disorders, Sobje, Republic of Macedonia. E-mail: iahmeti@yahoo.com Received: 11-Jun-2020 Revised: 19-Sep-2020 Accepted: 23-Sep-2020

Copyright: © 2020 Irfan Ahmeti, Iskra Bitovska, Snezhana Markovic, Elena Sukarova-Angelovska, Sasha Jovanovska-Misevska, Goran Kocinski Funding: This research did not receive any financial Competing Interests: The authors have declared that no

Open Access: This is an open-access article distributed under the terms of the Creative Commons Attribution-NonCommercial 4.0 International License (CC BY-NC 4.0)

BACKGROUND: Diabetes is a chronic metabolic disease characterized with a rapid progression of prevalence in the past three decades, especially in countries with low- and middle-income. Next three decades, this number of diabetes in the world is expected to be doubled. Early diagnosis and appropriate management of diabetes are the primary way to prevent and delay cardiovascular complications.

AIM: The aim of this study was to estimate the prevalence of diabetes in Republic of Macedonia, analyzing increasing trends in the past 5 years

PATIENTS AND METHODS: In this retrospective study, we used the data from National electronic system e-health which was performed in late 2014, which gives us nearly precise data, and we made statistical analysis for diabetes in the past 5 years (2015-2019).

RESULTS: In 2015, we have registered 103,480 patients with DM, in 2016, 108,130 patients, in 2017 114,408, in 2018, 119,999, and, in 2019, 124,450 patients with DM. About 95% of patients are with T2DM and 4, 1% with T1DM. According the data from state statistical office for population of Republic of Macedonia, the prevalence of T2DM for the years 2015–2019 is as follows: 5,66% in 2015, 6.13% in 2016, 6.55% in 2017, 7,06% in 2018, and 7,2% in 2019.

CONCLUSIONS: The number of registered patients with diabetes in the past 5 years has grown up for 20970 or 20%, in the past 5 years the number of patients with type 2 diabetes has grown up for 18272 patients or 11%. The prevalence of T2DM has increased for 1.54%. Involvement of primary health care professionals has improved the early diagnosis of type 2 diabetes.

Introduction

Diabetes is a chronic metabolic disease characterized with a rapid progression of prevalence in the past three decades, especially in countries with lowand middle-income. The number of the patients with diabetes is expected to be doubled within the next three decades. Early diagnosis and appropriate management of diabetes are the primary way to prevent and delay CV complications. Together with population growth and ageing, this rise has led to a near quadrupling of the number of adults with diabetes worldwide [1]. For T2DM, which accounts for approximately 90% of the total, this rising trend can be attributed to ageing, a rapid increase in urbanization, and obesogenic environments. Incidence rates of T1D are also rising, contributing to the increase in diabetes prevalence. An additional contributor to the increased prevalence is better survival (in some populations) of people with diabetes through early detection, improved management of diabetes, and, consequently reduction in premature mortality [2]. Finally, the increasing number of younger adults with T2D in the recent years also contributes to the increase in overall T2D prevalence, through their longer survival.

Three in four people living with diabetes (352 million people - 72%) are of working age (i.e., between 20 and 64 years). This number is expected to increase to 417 million by 2030 and to 486 million by 2045. The prevalence of diabetes in adults (age 20–79 years) in the world is 8.3% and differs by continents and countries. In general, high income countries have higher prevalence (10,4%), and low-income countries have lower prevalence (4,0%) [3]. Republic of Macedonia is an upper-middleincome country that has made great strides in reforming its economy over the past decade. As a part of this group it is estimated to have diabetes age adjusted comparative prevalence 9,3% [3], [4]. Until 2014, in our country, the prevalence of diabetes was as prediction number because of lack of national register for diabetes. As National electronic system, e-health was performed in late 2014, which gives us nearly precise data; we can more precisely calculate the prevalence and incidence of diabetes.

The aim of this study was to estimate the prevalence of diabetes in Republic of Macedonia, analyzing increasing trends in the past 5 years.

Patients and Methods

This is retrospective study the data from the National System for Electronic Health Records – "Moj Termin" was used to calculate the prevalence and incidence of diabetes. We analyzed statistical national data for type 1 diabetes and type 2 diabetes for the period of 5 years, from 2015 to 2019. The data were collected from all levels of diabetes care (primary, secondary, and tertiary health care). We calculated the prevalence, incidence, and increasing rate of T1DM and T2DM for 5 years.

Results

The total number of registered patients with DM in 2015 was 103,480, in 2016 108,130 patients, in 2017 114,408, in 2018 119,999, and in 2019 124,450 patients. Of them, 95% had T2DM and 4,1% T1DM (Figure 1). The others (0.9%) had gestational diabetes or secondary diabetes.

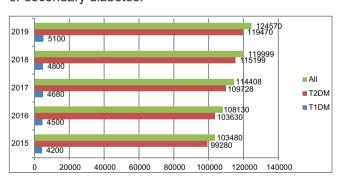


Figure 1: Number of patients with diabetes from 2015 to 2019 in R.N.M

Regarding the age, the most of Type 2 diabetes patients are of the age 20–79 years: In 2015, 99.52%, and, in 2019, 99.35% (Figure 2).

Based on the data from state statistical office for population of Republic of Macedonia (R.N.M.) (2083380), the prevalence of T2DM for the years 2015–2019 is as follows: 4.97% in 2015, 5.19% in 2016, 5.49% in 2017, 5.76% in 2018, and 6.12% in 2019. The age-adjusted comparative prevalence of diabetes for the age 20-79 year in a population 1,566,600 of the age 20-79 years is: In 2015 6.09%, in 2016 6.49%, in 2017 is

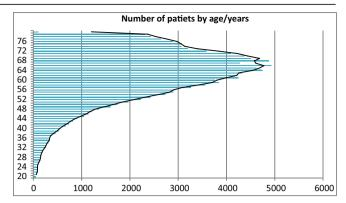


Figure 2: Distribution of patients by age from 20 to 79 years in 2019

6.98%, in 2018 is 7,3%, and 7.6% in 2019. The annual incidence was 4.2% in 2016, 5.8% in 2017, 4.88% in 2018, and 3.71 in 2019. The past 5 years, the number of people with diabetes in Republic of Macedonia is increased for 20% (20264 patients).

The past 5 years diabetes is increasing in children (0–14 years) and adolescents (15–19 years) (Table 1) with the increasing of incidence in the past 2 years. The incidence for T1DM for age 0–14 years in

Table 1: The number of patients with diabetes by age

Prevalence	2015	2016	2017	2018	2019
T1DM 0-14 years	156	192	227	272	312
T1DM 15-19 years	178	181	195	211	263
Total T1 DM 0-19 years	334	373	422	483	575
T2DM 0-14 years	28	39	54	64	76
T2DM 15-19 years	99	97	114	129	134
Total DM 0-19 years	461	509	590	676	785
T1DM 20-79	3780	3990	4210	4289	4500
T2 DM 20-79	91,772	97,790	105,205	110,346	114,550
Total DM 20-79 years	95,552	101,780	109,415	114,635	119,050

last 5 years is: In 2015, 0.9%, in 2016, 0.82%, in 2017, 0.75%, in 2018, 0.94%, and in 2019, 0.78%.

According the working group, 56.1% of patients with diabetes are of age 25–65 years (Figure 3).

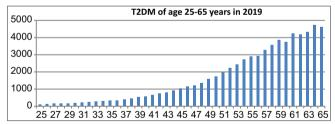


Figure 3: Distribution by productivity age of diabetes in 2019

According the treatment regime of diabetes, on insulin treatment 45,000 (36.16%). From them, 59% are on insulin analogues and 41% on human insulin therapy (Figure 4).

Discussion

Diabetes prevalence is increasing worldwide in the past three decades, especially in the countries

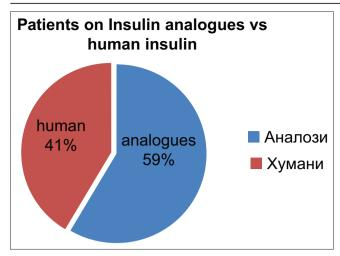


Figure 4: Insulin therapy in 2019 (analogs vs. human insulin)

with low- and middle-income salary. The prevalence of diabetes in adults (age 20–79 years) in the world is 8.3%. By continents, Europe has lower age adjusted comparative prevalence (6.3%) [3]. Republic of Macedonia, as European country according the projections, has been expected to have age adjusted comparative prevalence 9.3%, our result shows that age-adjusted comparative prevalence of diabetes for the age 20–79 year is 7.6% in 2019.

According the data from the IDF, Europe, North America, and Caribbean regions have the largest number of children with type 1 diabetes [5]. In the world, the number of children and adolescents (0-19 years) is 0.2%. It is estimated that the incidence of type 1 diabetes among children and adolescents is increasing in many countries particularly in those aged <15 years [6]. The overall annual increase is estimated to be around 3% with strong indications of geographic differences; the slow increase of incidence of T1DM in this age in our country (0.75-0.9%) is higher than the world but less than European average. Type 2 diabetes in children has increased in frequency around the world over the past two decades of the age 0-19 years and should be the focus of early intervention in the prevention program such as healthy diet and physical activities due to increase of body mass index in this group of population [7], [8].

The percentage of affected persons with diabetes of the working age 25–65 years is 56, 1%. Comparing with world data, 72% of people with diabetes are in the working age of 20–64 years [3].

Conclusion

The number of registered patients with diabetes in the past 5 years has increased cumulatively for 20,264 or 20%, in the past 5 years, the number of patients with type 2 diabetes has increased cumulatively for 18,272 patients or 11%. The prevalence of T2DM has increased for 1.54%. Age- adjusted comparative prevalence of diabetes for the age 20–79 year has increased for 1.65%. Involvement of primary health-care professionals has improved the early diagnosis of type 2 diabetes. The electronic system of gathering data of patients is powerful tool for prompt statistical analysis, also gives opportunity for establishing the National registry of DM in future.

References

 NCD Risk Factor Collaboration (NCD-RisC). Worldwide trends in diabetes since 1980: A pooled analysis of 751 population-based studies with 4.4 million participants. Lancet. 2016;387(10027):1513-30.

PMid:27061677

 Chatterjee S, Khunti K, Davies MJ. Type 2 diabetes. Lancet. 2017;389(10085):2239-51. https://doi.org/10.1016/s0140-6736(17)30058-2

PMid:28190580

- International Diabetes Federation. IDF Diabetes Atlas. 9th ed. Brussels, Belgium: International Diabetes Federation; 2019.
- Available from: https://www.worldbank.org/en/country/ northmacedonia. [Last accessed 2020 May 01].
- International Diabetes Federation. IDF Diabetes Atlas. 8th ed. Brussels, Belgium: International Diabetes Federation; 2017. Available from: http://www.diabetesatlas.org. [Last accessed 2020 May 01].
- Cardwell CR, Stene LC, Joner G, Bulsara MK, Cinek O, Rosenbauer J, et al. Maternal age at birth and childhood Type 1 diabetes: A pooled analysis of 30 observational studies. Diabetes. 2010;59(2):486-94. https://doi.org/10.2337/db09-1166 PMid:19875616
- Nadeau K, Dabelea D. Epidemiology of Type 2 diabetes in children and adolescents. Endocr Res. 2008;33:35-58. https:// doi.org/10.1080/07435800802080138

PMid:19156573

 Luttikhuis HO, Baur L, Jansen H, Shrewsbury VA, O'Malley C, Stolk RP, et al. Interventions for treating obesity in children. Cochrane Database Syst Rev. 2009;(1):CD001872. https://doi. org/10.1002/14651858.cd001872.pub2

PMid:19160202